

# NEWSLETTER [



DOSM/BIPD/2.2021/Series 8

DIGITAL PUBLICATION

# TOP 3 MOST POPULAR\* DIGITAL PUBLICATION



\*Based on number of downloads

1891

The first census

was held covering

the Negeri-negeri

Melayu Bersekutu

and North Borneo

Selat and the

Negeri-negeri

(Sabah)

1911

The census extended to Negeri Melayu Tidak Bersekutu GENERAL REPORT POPULATION OF MALAYSIA, 1970, VOLUME 1 & 2

POPULATION AND HOUSING CENSUS OF
MALAYSIA, 1970, VOLUME II – GENERAL HOUSING
TABLES TOWNS, VILLAGES AND LOCAL COUNCIL
AREAS, PART III - MALACCA

POPULATON AND HOUSING CENSUS OF MALAYSIA, 1980, POPULATION REPORT FOR ADMINISTRATIVE DISTRICTS - AGE, ETHNICITY, SEX, HOUSEHOLDS

1947

Extra census for the State of Sarawak 1957

The last population census by the British government and covering the Federation of Malaya.

1960

Implementation of Population Census in Sabah and Sarawak

**HISTORY** OF

CENSUS ENUMERATION





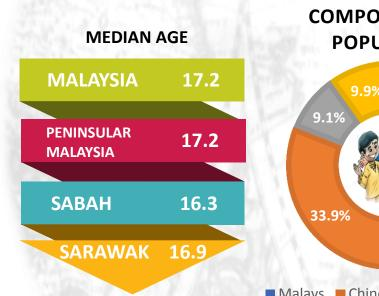


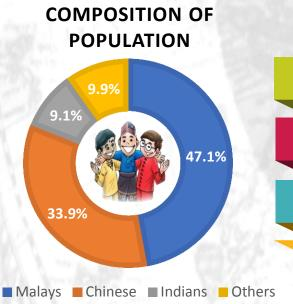


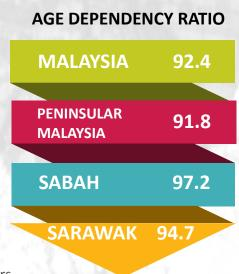


- The 1970 Population and Housing Census of Malaysia was the first such Malaysian Census to have been carried out since the formation of Malaysia in 1963.
- The first comprehensive and Census in Malaysia.
- This publication explained on the coverage and quality of the data obtained as well as information on income and family planning practices.









## SEX RATIOS\* IN MALAYSIA, 1911 - 1970



\* Number of male per 100 female











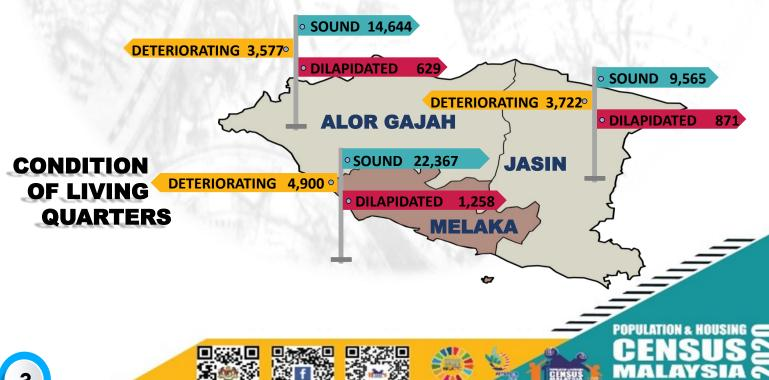


This publication is the second series for the State of Melaka published in July/August 1970.

Contains the findings obtained from the population census conducted in 1970.

Data was presented up to the Administrative District level.














Figures were based on the 1980 Census

**SOURCE** 

2,516,295

NUMBER OF HOUSEHOLD



13,136,109

NUMBER OF POPULATION

128

**NUMBER OF ADMINISTRATIVE DISTRICT** 

#### **COMPOSITION OF POPULATION BY** SEX, MALAYSIA, 1980



50.2 %



49.8 %

**COMPOSITION OF POPULATION BY** STRATUM, MALAYSIA, 1980

34.2 %

65.8 %





#### **SEX RATIOS**

### LIVING **QUARTERS**

Forms of construction that built or modified for residence / bed.



Number of male per 100 female.

#### **HOUSEHOLD**

A group of persons who live together and make common provision for food and other essentials of living.

#### **MEDIAN AGE**

The age that divides the distribution of the population into two, such that half the population is below this age and half is above.

#### **DEPENDENCY RATIO**

The ratio of the number of persons below age 15 years and the number of persons aged 65 years and over to the number of persons in the working age group of 15-64 years.











