



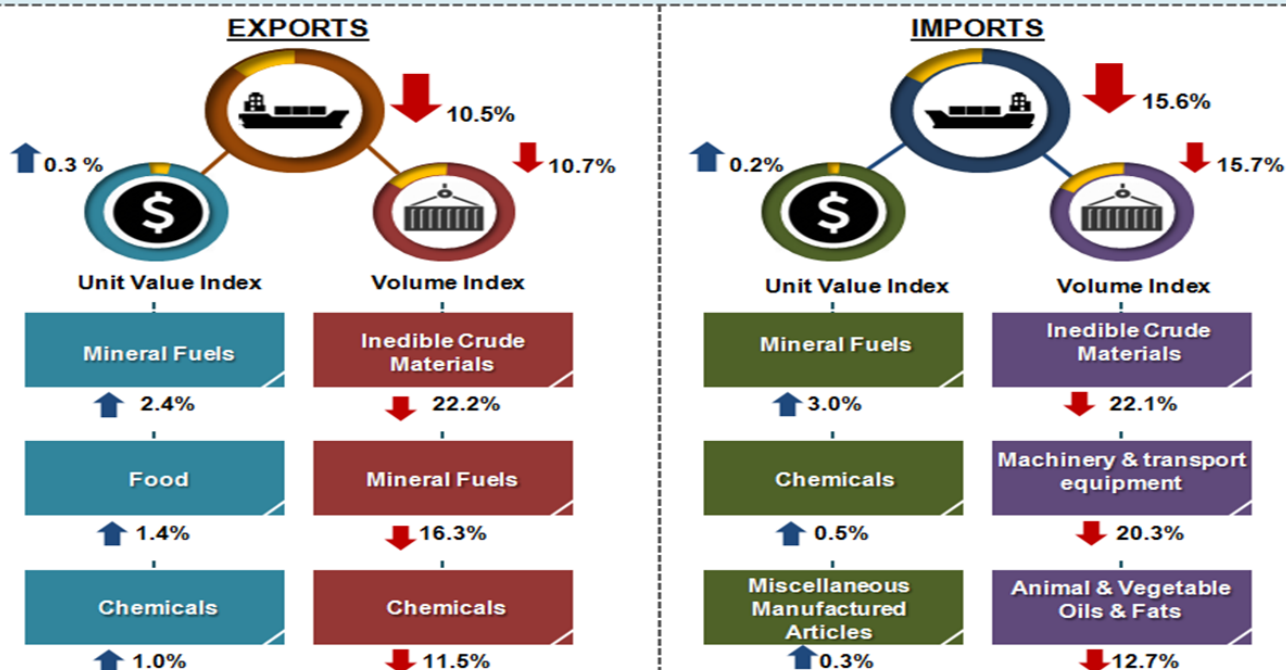
MINISTRY OF ECONOMY  
DEPARTMENT OF STATISTICS MALAYSIA

MALAYSIA EXTERNAL TRADE INDICES APRIL 2017



**SNAPSHOT, APRIL 2017**

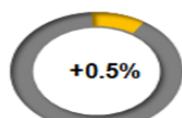
Export & Import Unit Value Index **continued its upward momentum** for the year 2017 by recorded a **rise** of **0.3%** and **0.2%** respectively in April 2017.



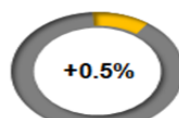
**TERMS OF TRADE**



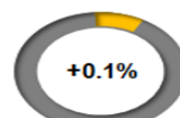
0.1 %



Animal & Vegetable Oils & Fats



Chemicals



Machinery & transport equipment

Nota/ Note: ↑ ↓ Semua perubahan berdasarkan perbandingan bulan ke bulan.  
All changes are based on month-on-month comparison.

Department of Statistics, Malaysia  
<https://www.dosm.gov.my>



<https://www.facebook.com/StatsMalaysia>



<https://twitter.com/StatsMalaysia>

## **Exports**

On a month-on-month (m-o-m) basis, in April 2017, the **export unit value index** increased 0.3% to 113.8 points which was mainly attributed to mineral fuels (+2.4%), food (+1.4%) and chemicals (+1.0%). In contrast, the **export volume index** decreased 10.7% to 122.1 points. This was contributed by inedible crude materials (-22.2%), mineral fuels (-16.3%) and chemicals (-11.5%). In seasonally adjusted terms, the **export volume index** decreased 5.4%.

When compared to the previous year, the **export unit value index** and **export volume index** increased 11.0% and 8.6% respectively.

## **Imports**

In April 2017, the **import unit value index** increased 0.2% to 116.4 points which was attributed to mineral fuels (+3.0%), chemicals (+0.5%) and miscellaneous manufactured articles (+0.3%). Meanwhile, the **import volume index** decreased 15.7% to 127.3 points. This decrease was led by inedible crude materials (-22.1%) followed by machinery & transport equipment (-20.3%) and animal and vegetable oils and fats (-12.7%). In seasonally adjusted terms, the **import volume index** dropped 13.2%.

On a year-on-year basis, the **import unit value index** and **import volume index** increased 9.7% and 13.8% respectively.

## **Terms of trade**

In April 2017, Malaysia's **terms of trade** rose marginally by 0.1% to 97.8 points when compared with March 2017. Meanwhile, a rise of 1.2% was recorded year-on-year.

For more details, please refer to the Department's portal: [www.dosm.gov.my](http://www.dosm.gov.my)

### **\*Notes:**

The April 2017 data is provisional and subject to revision in later issues.

### **Released By:**

**THE OFFICE OF CHIEF STATISTICIAN MALAYSIA**  
**DEPARTMENT OF STATISTICS, MALAYSIA**  
**5 JUNE 2017**

### **Contact person:**

Ho Mei Kei  
Public Relation Officer  
Corporate and User Services Division  
Department of Statistics, Malaysia  
**Tel** : +603-8885 7942  
**Fax** : +603-8888 9248  
**Email** : mkho[at]stats.gov.my

### **Contact person:**

Baharudin Mohamad

Public Relation Officer  
Strategic Communication and International Division  
Department of Statistics Malaysia  
Tel : +603-8090 4681  
Fax : +603-8888 9248  
Email : baharudin[at]dosm.gov.my

**Copyright ©2025 Department of Statistics Malaysia Official Portal. All Rights Reserved.**