

MINISTRY OF ECONOMY DEPARTMENT OF STATISTICS MALAYSIA

LABOUR FORCE SURVEY REPORT, MALAYSIA, 2014

The Labour Force Survey (LFS) is monthly survey conducted by the Department of Statistics, Malaysia to collect information on the characteristics of labour force, unemployment and the structure of employment. This survey has been conducted using personal interview during the period of twelve months in 2014. All states have been covered in this survey including urban and rural strata. This survey is carried out by probability sampling that represents all members of households in Malaysia.

KEY FINDINGS

The Labour Force Survey Report presents the annual statistics for the working age population of 15 to 64 years. The report contains six (6) main indicators of labour force such as statistics on labour force, employed person, unemployment, population outside labour force, labour force participation rate (LFPR) and unemployment rate.

Indicator		2013	2014	Changes (%)
Labour Force	('000)	13,634.6	13, <mark>9</mark> 31.6	2.2
Employed	('000)	13,210.0	13,532.1	2.4
Unemployed	('000)	424.6	399.5	-5.9
Outside labour force	('000)	6,700.8	6,712.3	0.2
Labour force participation rate (LFPR)	(%)	67.0	67.5	0.5*
Male	(%)	80.7	80.4	-0.3*
Female	(%)	52.4	53.6	1.2*
Unemployment rate	(%)	3.1	2.9	-0.2

Table (a): Key Indicators of Labour Force in Malaysia, 2013 and 2014

* percentage points

i. LABOUR FORCE PARTICIPATION RATE (LFPR)

The labour force participation rate increase to 67.5%

The labour market in Malaysia has demonstrated increase in the labour force participation rate to 67.5 per cent in 2014. The increase of 0.5 percentage point was contributed by the rise in the number of employed persons by 322.1 thousand persons to 13.5 million persons out of the total labour force of 13.9 million persons.

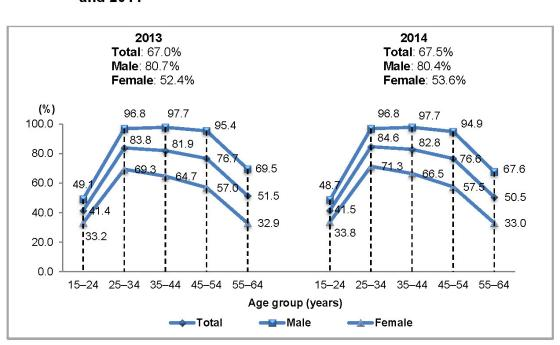
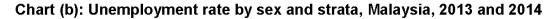


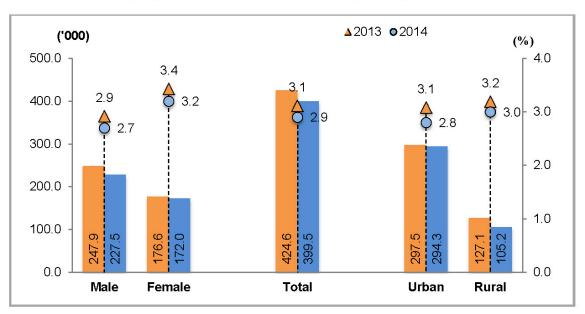
Chart (a): Labour force participant rate by sex and age group, Malaysia, 2013 and 2014

The increase of LFPR was mostly driven by female employed persons

The increase of female employed persons contributed to the increase of the overall LFPR. Female LFPR increased by 1.2 percentage points reaching 53.6 per cent in 2014. Female participations in the labour market were high, exceeding 55.0 per cent^[1] for the prime age1 groups that is 25-34, 35-44 and 45-54.

ii. UNEMPLOYMENT





The unemployment rate in 2014 dropped by 0.2 percentage points to 2.9 per cent due to the decline in the number of unemployed persons by 25.1 thousand persons compared to the previous year.

Female unemployment rate was higher compared to male

Female unemployment rate in 2014 recorded 3.2 per cent which is higher compared to male unemployment rate (2.7%). Nonetheless, the number of unemployed males was higher with 227.5 thousand persons compared to unemployed females (172.0 thousand persons).

Unemployment rate was higher in rural area

The unemployment rate recorded in rural area was 3.0 per cent which is slightly higher compared to the rate in urban area (2.8%). In 2014, the unemployment rates for both areas decreased compared to 2013.

iii. EMPLOYED POPULATION

Table (b): The percentage of employed persons by citizenship and ethnic group, Malaysia, 2013 and 2014

		(%)	
Citizenship and Ethnic group	2013	2014	
Total	100.0	100.0	
Citizen	86.6	86.8	
Bumiputera	56.8	57.5	
Chinese	22.7	22.4	
Indian	6.4	6.4	
Others	0.6	0.5	
Non citizen	13.4	13.2	

The percentage of employed citizens increased by 0.2 percentage points to 86.8 per cent in 2014 compared to 2013. While the employed non-citizens decreased by 0.2 percentage points to 13.2 per cent in 2014.

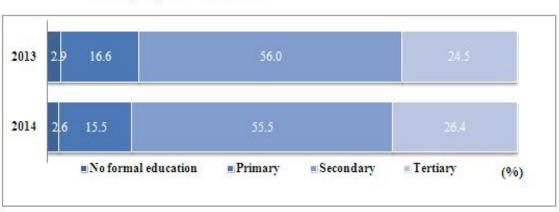


Chart (c): The percentage of employed persons by educational attainment, Malaysia, 2013 and 2014

Tertiary educated employed population increased

In terms of educational attainment, more than half of the employed persons attained secondary education that is 55.5 per cent in 2014, declined by 0.5 percentage points as compared to 2013. However, the percentage of tertiary educated employed persons rose by 1.9 percentage points to 26.4 per cent in 2014. The percentage of employed persons with primary education and no formal education dropped by 1.1 percentage points and 0.3 percentage points respectively.

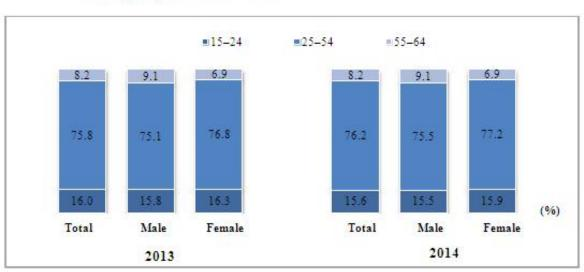


Chart (d): The percentage of employed persons by age group and sex, Malaysia, 2013 and 2014

In 2014, employed persons in the prime age group of 25-54 years rose by 0.4 percentage points to 76.2 per cent.

iv. POPULATION OUTSIDE LABOUR FORCE

Table (c): Population outside labour	force by reasons for not seeking work,
Malaysia, 2013 and 2014	

Reasons for not seeking work	('000)		(%)	
	2013	2014	2013	2014
Total ^a	6,700.8	6,712.3	100.0	100.0
Schooling	2,832.4	2,853.7	42.3	42.5
Housework	2,919.9	2,853.2	43.6	42.5
Going for further studies	140.1	152.5	2.1	2.3
Disabled	206.2	265.9	3.1	4.0
Not interested	63.0	77.5	0.9	1.2
Retired	418.1	509.6	6.2	7.6

^a Total includes the "Others" category

The population outside the labour force in 2014 was 6.7 million. Among the main factors are due to attending schools and planned to further studies (44.8%), followed by housework that is 42.5 per cent.

The detailed information regarding this report can be accessed through the eStatistik applicaton in Department of Statistics Malaysia website, www.dosm.gov.my.

Released By:

THE OFFICE OF CHIEF STATISTICIAN MALAYSIA DEPARTMENT OF STATISTICS, MALAYSIA #myHariBulan# #myBulan# #myTahun#

Contact person:

Norrita binti Amran Public Relation Officer Corporate and User Services Division Department of Statistics, Malaysia **Tel** : +603-8885 7942 **Fax** : +603-8888 9248 **Email** : norrita.amran@stats.gov.my

Contact person:

Baharudin Mohamad Public Relation Officer Strategic Communication and International Division Department of Statistics Malaysia Tel : +603-8090 4681 Fax : +603-8888 9248 Email : baharudin[at]dosm.gov.my

Copyright ©2025 Department of Statistics Malaysia Official Portal. All Rights Reserved.