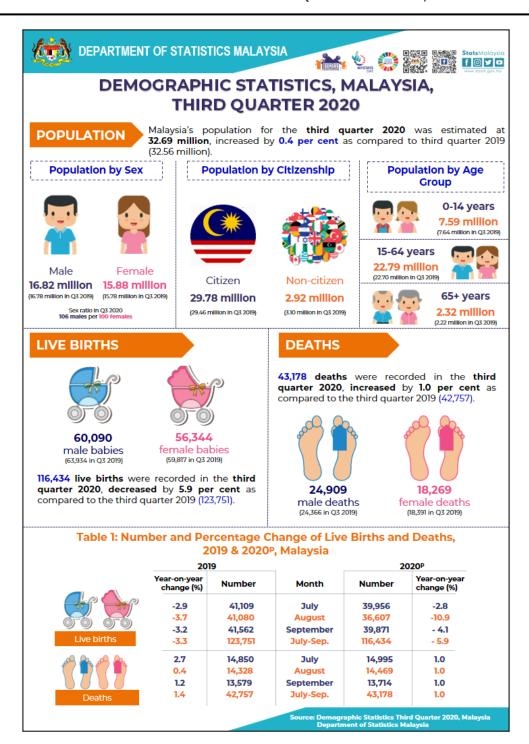
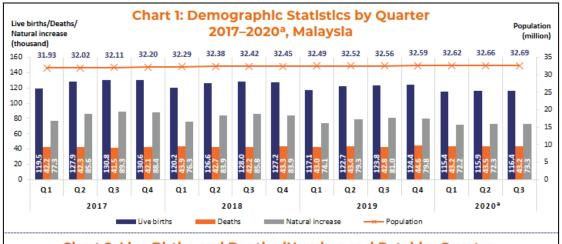


MINISTRY OF ECONOMY DEPARTMENT OF STATISTICS MALAYSIA

DEMOGRAPHIC STATISTICS THIRD QUARTER 2020, MALAYSIA





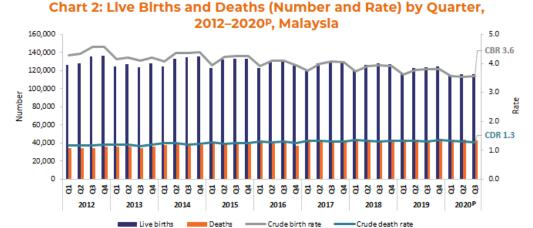


Exhibit 1: Demographic Statistics by State, Third Quarter 2020a, Malaysia



3,786.2 14,113 5.683



Kedah 2,188.1 8,284 3,655



Kelantan 1,912.4 9.244 2,670



3,409 1,390



4,127 1,747



2.237

Perak 2,510.7 7,919 4,618



255.1 1,002 504



4,795 2,659



Sarawak 2.819.2 8.957





















Notes:
"Proliminary.
"The number of live births and deaths refer to preliminary figures. Total population refers to estimates
"Underty period: Q1=January-March; Q2=April-June; Q3=July-September; Q4=October-December
"The difference is due to trounding.

Source: Demographic Statistics Third Quarter 2020, Malaysia Department of Statistics Malaysia

Released By:

DATO' SRI DR. MOHD UZIR MAHIDIN
CHIEF STATISTICIAN MALAYSIA
DEPARTMENT OF STATISTICS, MALAYSIA

T DrUzir_Mahidin () () Dr_Uzir

#myHariBulan# #myBulan# #myTahun#

Contact person:

Mohd Yusrizal Ab Razak Public Relation Officer Strategic Communication and International Division Department of Statistics, Malaysia

Tel: +603-8885 7942 **Fax**: +603-8888 9248

E-mail: yusrizal.razak[at]dosm.gov.my

Contact person:

Baharudin Mohamad Public Relation Officer Strategic Communication and International Division Department of Statistics Malaysia

Tel: +603-8090 4681 Fax: +603-8888 9248

Email: baharudin[at]dosm.gov.my

Copyright © 2025 Department of Statistics Malaysia Official Portal. All Rights Reserved.