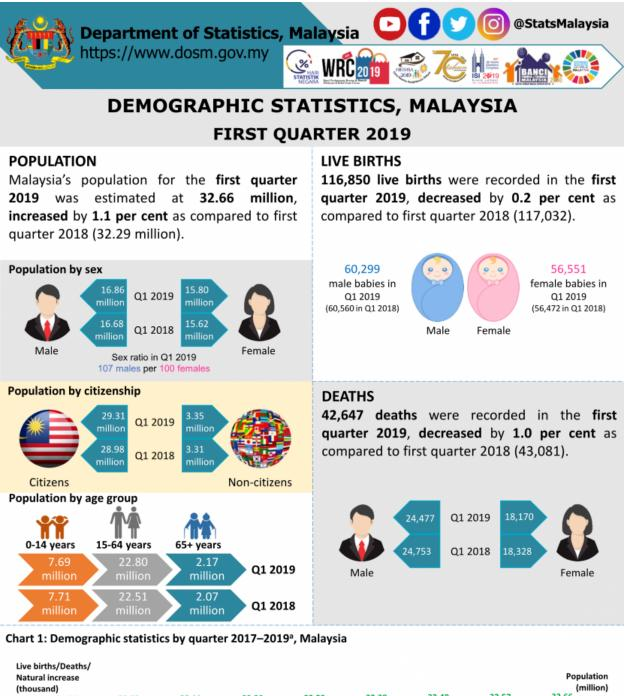
EMBARGO: Only to be published or disseminated at 12:00 hour, Wednesday, 15 May 2019



MINISTRY OF ECONOMY DEPARTMENT OF STATISTICS MALAYSIA

DEMOGRAPHIC STATISTICS FIRST QUARTER 2019, MALAYSIA



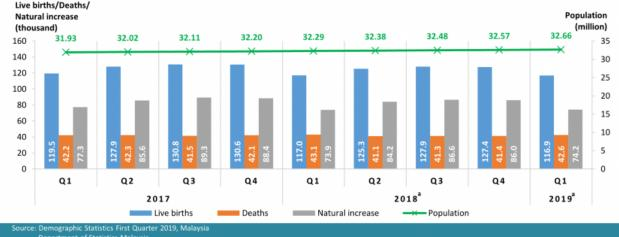
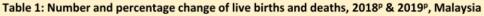
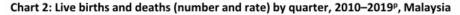


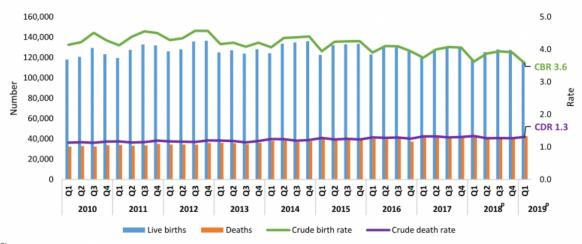


Exhibit 1: Demographic statistics by state, first quarter 2019^a, Malaysia



Indicator		2018 ^p		2019 ^p	
		Number	Year-on-year change (%)	Number	Year-on-year change (%)
Live births	January	42,376	5.5	40,577	-4.2
	February	34,208	-6.8	33,286	-2.7
	March	40,448	-5.0	42,987	6.3
	January - March	117,032	-2.0	116,850	-0.2
Deaths	January	14,460	4.4	14,370	-0.6
	February	13,480	4.4	12,885	-4.4
	March	15,141	5.2	15,392	1.7
	January - March	43,081	4.7	42,647	-1.0





Notes:

•P Preliminary. •• The number of live highs and deaths refer to preliminant forum. Total constantion refers to activate

•^a The number of live births and deaths refer to preliminary figure. Total population refers to estimate.
•Births and deaths statistics 2018 will be finalised after 24th October 2019 through the publication of Vital Statistics, Malaysia, 2019.

Quarterly period: Q1=January–March; Q2=April–June; Q3=July–September; Q4=October–December.

The difference is due to rounding.

Source: Demographic Statistics First Quarter 2019, Malays

Released By:

DATO' SRI DR. MOHD UZIR MAHIDIN CHIEF STATISTICIAN MALAYSIA DEPARTMENT OF STATISTICS, MALAYSIA DrUzir_Mahidin 20 00 Dr_Uzir

#myHariBulan# #myBulan# #myTahun#

Contact person:

Public Relation Officer Strategic Communication and International Division Department of Statistics, Malaysia **Tel** : +603-8885 7187 / 7942 **Fax** : +603-8888 9248 **Email** : jpbkkp[at]dosm.gov.my

Contact person:

Baharudin Mohamad Public Relation Officer Strategic Communication and International Division Department of Statistics Malaysia Tel : +603-8090 4681 Fax : +603-8888 9248 Email : baharudin[at]dosm.gov.my

Copyright ©2025 Department of Statistics Malaysia Official Portal. All Rights Reserved.