



MINISTRY OF ECONOMY
DEPARTMENT OF STATISTICS MALAYSIA

CHILDREN STATISTICS, MALAYSIA, 2018

INTRODUCTION

This publication presents selected children statistics as the basis to measure the quality of life and well-being of children at the national and state levels. The compilation of statistics in this publication consists of four main fields, namely population, health, education and child protection from administrative data which involved sources of data from various government agencies. Selected children statistics in population and education presented as follows:




POPULATION

Children by age group and sex

In 2018^e, the composition of children under 18 years is 29.0 per cent, that is 9.4 million children out of 32.4 million population. The number of male children (4.85 million) is more than female (4.55 million).

Meanwhile, the composition of children under-5 years is 8.0 per cent (2.6 million) of the total population in Malaysia. The number of male and female children is 1.34 million and 1.26 million persons respectively.

Table 1: Population by age group and sex, Malaysia, 2017 dan 2018^e

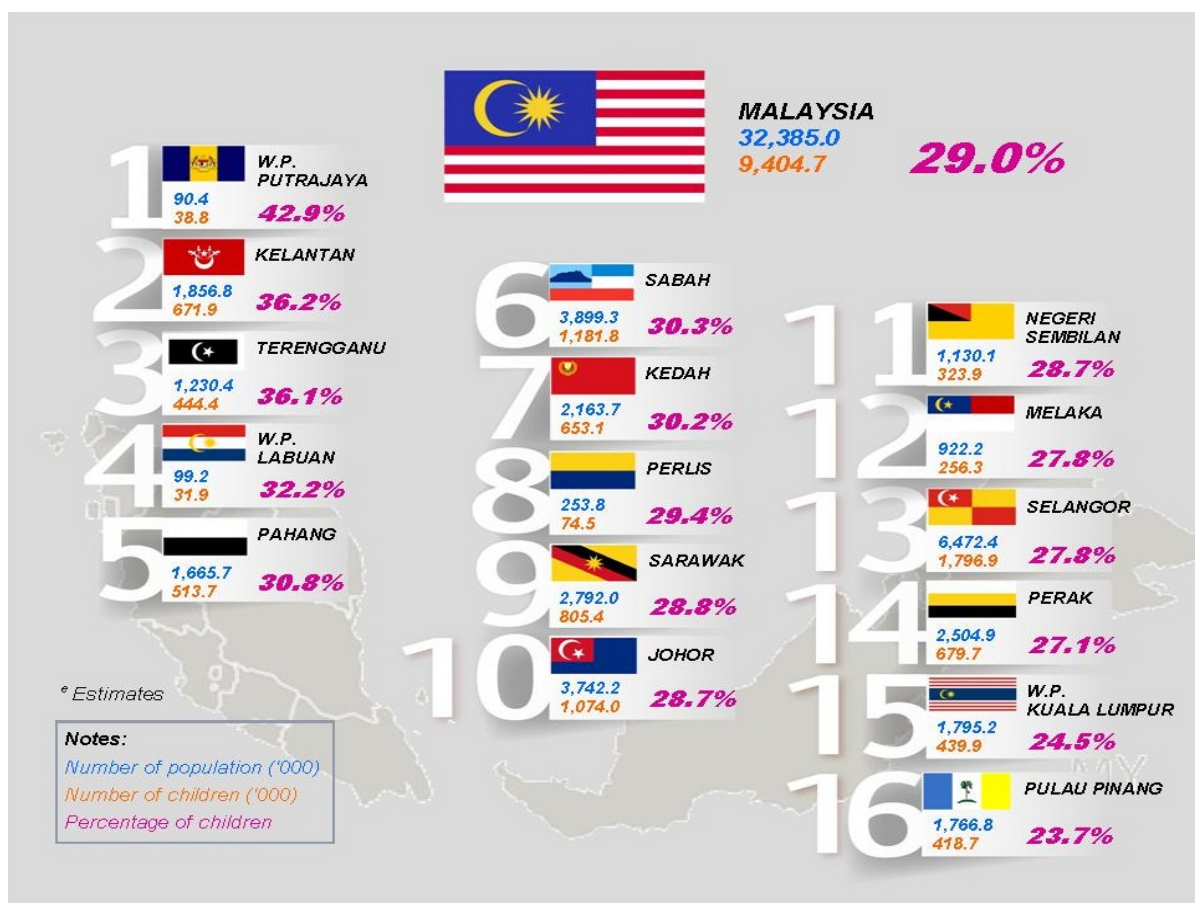
Age group and sex	('000)					
						
	2017	2018 ^e	2017	2018 ^e	2017	2018 ^e
Total population	32,022.6	32,385.0	16,542.7	16,721.6	15,479.8	15,663.4
Under 18 years	9,426.2	9,404.7	4,861.3	4,851.5	4,564.9	4,553.3
Under-5 years	2,613.7	2,595.6	1,350.1	1,338.5	1,263.5	1,257.1

^e Estimates

Children by state

W.P. Putrajaya recorded the highest percentage of children under 18 years which is 42.9 per cent of the total population in the state (90.4 thousand). This is followed by Kelantan (36.2%) and Terengganu (36.1%). Meanwhile, Pulau Pinang recorded the smallest percentage of 23.7 per cent. In terms of number, children under 18 years are the highest in Selangor with 1.8 million, followed by Sabah (1.2 million) and Johor (1.1 million).

Exhibit 1: Children (under 18 years) by state, Malaysia, 2018^e

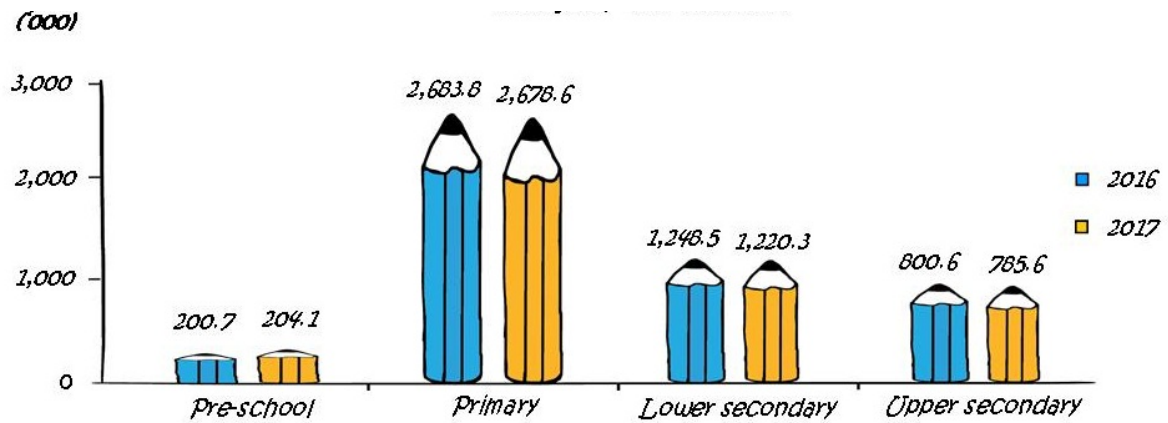


EDUCATION

Pupils in government and government-aided school

In 2017, enrolment in government and government-aided school were 4,888.6 thousand, dropped 45 thousand from 2016. The decreased was attributed largely by the declined of 28.2 thousands in lower secondary and 15.0 thousands in upper secondary as against 2016. Concurrently, primary enrolment also decreased 5.2 thousand to 2,678.6 thousand as compared to previous year.

Chart 1: Pupils in government and government-aided school by level of education, Malaysia, 2016 dan 2017

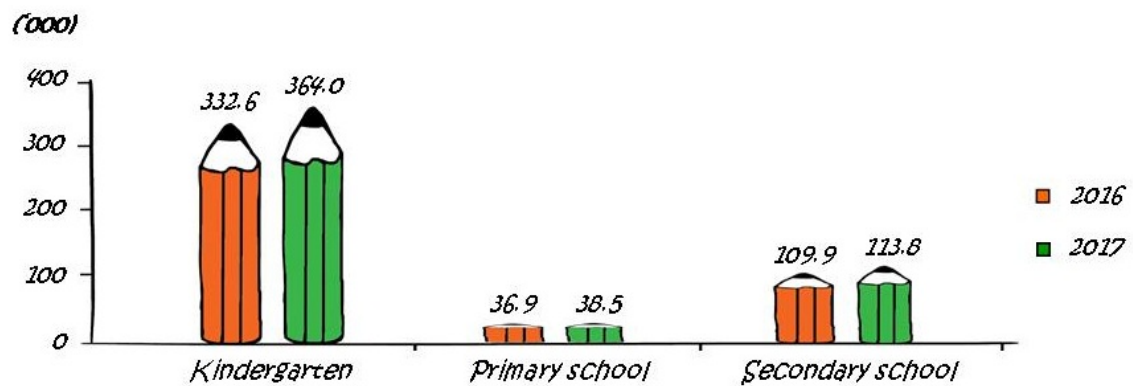


Source: Ministry of Education, Malaysia

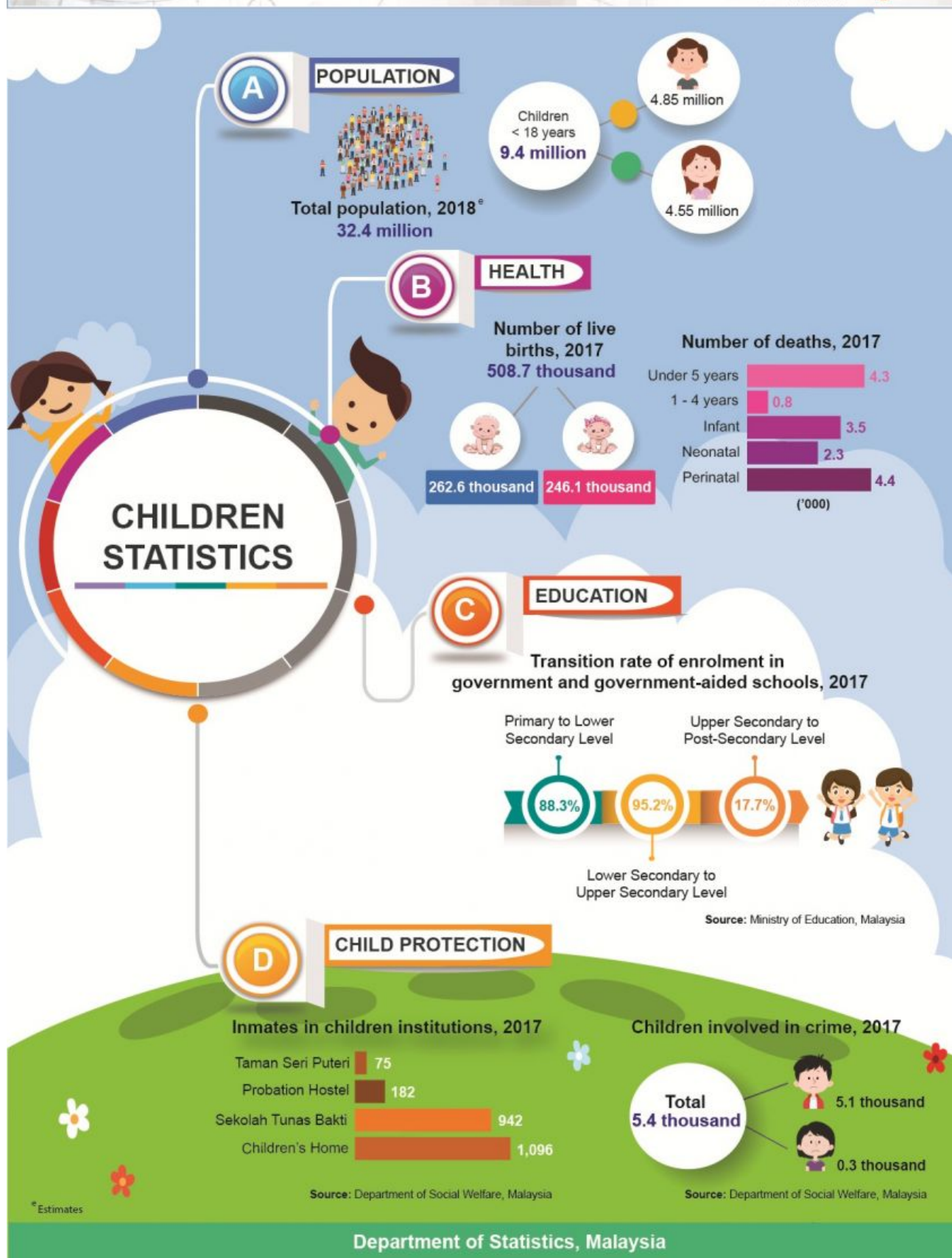
Pupils in private school

The enrolment in private kindergarten, private primary school and private secondary school increased in 2017 which recorded 364.0, 38.5 and 113.8 thousand respectively.

Chart 2: Pupils in private school by level of education, Malaysia, 2016 dan 2017



Source: Ministry of Education, Malaysia



The detailed information regarding this publication can be accessed through the eStatistik application in the website of Department of Statistics, Malaysia, www.dosm.gov.my.

Released By:

DATO' SRI DR. MOHD UZIR MAHIDIN
CHIEF STATISTICIAN MALAYSIA
DEPARTMENT OF STATISTICS, MALAYSIA

 **DrUzir_Mahidin**   **Dr_Uzir**

#myHariBulan# #myBulan# #myTahun#

Contact person:

Ho Mei Kei
Public Relation Officer
Strategic Communication and International Division
Department of Statistics, Malaysia
Tel : +603-8885 7942
Fax : +603-8888 9248
Email : mkho[at]dosm.gov.my

Contact person:

Baharudin Mohamad
Public Relation Officer
Strategic Communication and International Division
Department of Statistics Malaysia
Tel : +603-8090 4681
Fax : +603-8888 9248
Email : baharudin[at]dosm.gov.my

Copyright ©2025 Department of Statistics Malaysia Official Portal. All Rights Reserved.