

MONTHLY MANUFACTURING STATISTICS MALAYSIA DECEMBER 2014

PERFORMANCE IN DECEMBER 2014

1. SALES VALUE

The sales value of the Manufacturing sector in December 2014 rose 2.1% (RM1.2 billion) to record RM56.3 billion as compared to RM55.1 billion reported a year ago. Meanwhile, month-on-month basis, the sales value has increased by 3.6% (RM2.0 billion) compared with the preceding month. The sales value in November 2014 has been revised based on latest data available.

On a seasonally adjusted month-on-month, the sales value in December 2014 increased by 0.1%. Year-on-year, the increase in sales value in December 2014 was contributed by 67 of 138 industries surveyed. Table A shows the five (5) main industries that recorded increase in sales value on yearly basis.

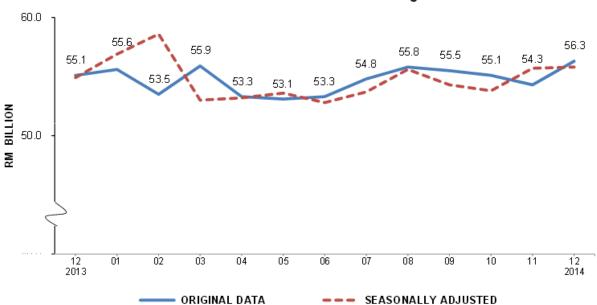


Chart 1: Sales Value of the Manufacturing Sector

Table A: Sales value of manufacturing industries (percentage change from corresponding month of preceding year)

| | Sales Value | | Increase | |
|--|-------------------|----------------|-----------------|------|
| Industries | December, 2013 | December, 2014 | RM (Million) | % |
| Manufacture of electrical capacitors and resistors | 2,038.1 | 3,074.9 | 1,036.8 | 50.9 |
| Manufacture of plastics in primary forms | 1,274.1 | 1,638.1 | 364.0 | 28.6 |
| Production of aluminium from alumina | 483.6 | 721.8 | 238.2 | 49.3 |
| Manufacture of consumer electronics | 2,455.0 | 2,685.1 | 230.1 | 9.4 |
| Manufacture of computers | 2,384.9 | 2,590.1 | 205.2 | 8.6 |

2. NUMBER OF EMPLOYEES

Total employees engaged in the Manufacturing sector in December 2014 was **1,030,757** persons, an increase of **0.03%** compared with the preceding month. Meanwhile, year-on-year basis, the number of employees increased by **1.2%** or **12,374** persons as compared to **1,018,383** persons in December 2013. The total employees in November 2014 has been revised to record **1,030,443** persons.

3. SALARIES & WAGES

Month-on-month basis, salaries & wages paid in December 2014 increased by **6.9%** (RM196.2 million) to register RM3,034.3 million.

Meanwhile, the total amount paid in December 2014, has increased by **0.2%** (RM6.7 million) as compared with the corresponding month of the previous year. Salaries & wages paid in November 2014 has been revised to record RM2,838.1 million.

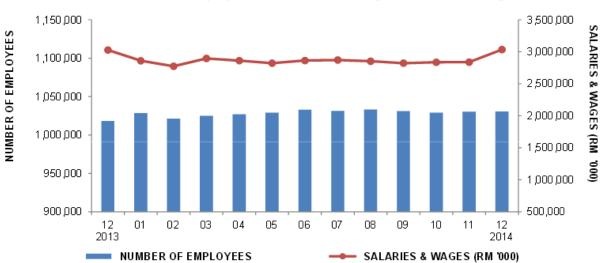


Chart 2: Number of Employees and Salaries & Wages in Manufacturing Sector

4. AVERAGE SALARIES & WAGES PER EMPLOYEE

Month-on-month basis, the average salaries & wages per employee recorded an increase of **6.9**% in December 2014 to register **RM2,944**. Meanwhile, average salaries & wages paid per employee decreased by

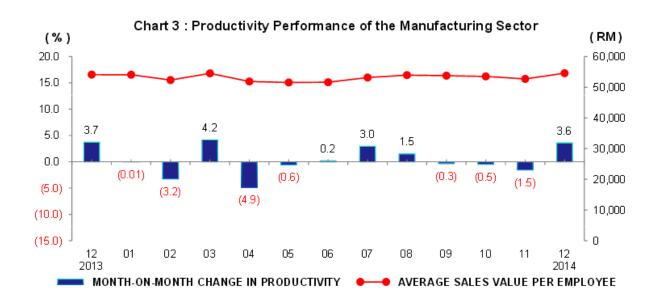
1.0% in December 2014 as compared to the same month in 2013. Average salaries & wages paid per employee in November 2014 has been revised to **RM2,754**.

5. PRODUCTIVITY

Productivity or average sales value per employee in December 2014 has increased by **3.6%** month-onmonth to register **RM54,602**.

Meanwhile, productivity in December 2014 rose **0.9%** as compared with the same month of the previous year.

Productivity in November 2014 has been revised to **RM52,711**.



6. PERFORMANCE IN THE PERIOD JANUARY - DECEMBER 2014

During January - December 2014, the sales value of the Manufacturing sector expanded by **5.8%** to register **RM656.4 billion**. The number of employees engaged during the period, increased by **1.2%** to register **1,030,757** persons.

Cumulatively, productivity has increased by **4.5%** to record **RM636,853** as shown in Table B.

Table B: Sales Value, Number of Employees and Salaries & Wages, January - December 2014

| | January - December | | | |
|----------------------------------|--------------------|-----------|----------|--|
| Monthly Manufacturing Statistics | 2013 | 2014 | % Change | |
| Sales Value (RM million) | 620,595.9 | 656,441.0 | 5.8 | |
| Number of Employees | 1,018,383 | 1,030,757 | 1.2 | |
| Salaries & Wages (RM million) | 32,494.9 | 34,331.1 | 5.7 | |
| Productivity (RM) | 609,393 | 636,853 | 4.5 | |

* Notes:

1. Data for December 2014 is **provisional**. The data will be updated based on the latest available figures and subsequently published in the January 2015 publication.

THE OFFICE OF CHIEF STATISTICIAN MALAYSIA DEPARTMENT OF STATISTICS MALAYSIA #myHariBulan# #myBulan# #myTahun#

Contact person:

Norrita binti Amran Public Relation Officer Corporate and User Services Division Department of Statistics, Malaysia

Tel: +603-8885 7942 **Fax**: +603-8888 9248

Email: norrita.amran@stats.gov.my

Contact person:

Baharudin Mohamad Public Relation Officer Strategic Communication and International Division Department of Statistics Malaysia

Tel: +603-8090 4681 Fax: +603-8888 9248

Email: baharudin[at]dosm.gov.my

Copyright © 2025 Department of Statistics Malaysia Official Portal. All Rights Reserved.